



SkyStar SK and SK-ECM

Cassette Fan Coil Unit

TECHNICAL LEAFLET

SkyStar SK

Cassette Fan Coil Unit with Asynchronous Motor



Innovating and beautiful design, seven different sizes, high control flexibility, easy maintenance: the SkyStar chilled water Cassette is the result of an extended technical and design development aimed at achieving the highest level in terms of performance, silent operation and control possibilities.

The air diffuser has an highly attractive aesthetical appearance, very innovative, and is also able to offer the best air distribution performance thanks to in-depth computer studies and laboratory tests.

The 4 smaller sizes are designed to fit into 600x600 mm false ceiling standard modules. The 3 bigger sizes have a dimension of 800x800 mm which allows the best outcome in terms of guietness and of price/performance ratio for these high capacity models.





In addition to temperature and speed standard controls, **automatic** speed selection is also available.

More than one unit can be connected to a single control, and the unit control panel can be installed in a remote position that **facilitates** the maintenance operation.

All the SkyStar units can be supplied in MB version. This version allows a wide range of controls, including the infra-red remote control, which can manage one single unit or several units by using the **Modbus RTU - RS 485** communication protocol.

The units can be connected to the most common automatic building management systems.



SkyStar SK | TECHNICAL CHARACTERISTICS

Air diffusers

Intake grid, frame and adjustable air distribution louvers on each side, made from ABS.

HTA version

white ABS, RAL 9003




HTB version

intake grid, frame and louvers in a colour of choice



HTC version

intake grid and louvers in a colour of choice, plus white ABS frame RAL 9003



HTD version

louvers in a colour of choice, while the grid and frame are made from ABS, RAL 9003



MD-600 / MD-800 version

metal diffuser painted in RAL 9003 white colour to perfectly fit into the false ceiling standard modules without overlapping parts



TECHNICAL CHARACTERISTICS



Casing: made of galvanized steel with internal thermal insulation with polyolefin (PO) foam (B-s2-d0 EN 13501-1) and external anti-condensate lining.

Control panel: made of an external metallic box with control electronic board and easily accessible terminal board.

Fan assembly: the fan assembly, which is mounted on anti-vibrating supports, is extremely silent.

The radial fan has been designed to optimise performance, using wing profile blades with a shape that reduces turbulence, increasing efficiency and reducing noise.

The single air inlet radial fan is connected to a 6 speed electric motor with single phase 230 V / 50 Hz supply, class B insulation and integrated Klixon thermal contact for motor protection.

The units are supplied with 3 standard speeds connected and it is possible to change them on site if necessary.

Coil: made of copper tubes with bonded aluminium fins for maximum transfer contact. The coils have 1, 2 or 3 rows for 2 pipe models and 2+1 rows for 4 pipe models (the heating row is on the inside part of the coil).

For 4 pipe systems two versions are available:

- SK 04, SK 14, SK 24, SK 34, SK 44, SK 54, SK 64 supply an higher heating emission;
- SK 26, SK 36, SK 56, SK 66 supply an higher cooling emission.

The coil is not suitable for use in corrosive atmosphere or in environments where aluminium may be subject to corrosion.

Condensate collection tray: high density ABS polystyrene foam condensate tray, shaped in order to optimize the air diffusion, fire retardant rating B1 to DIN 4102.

Air filter: synthetic washable filter, easily removable.

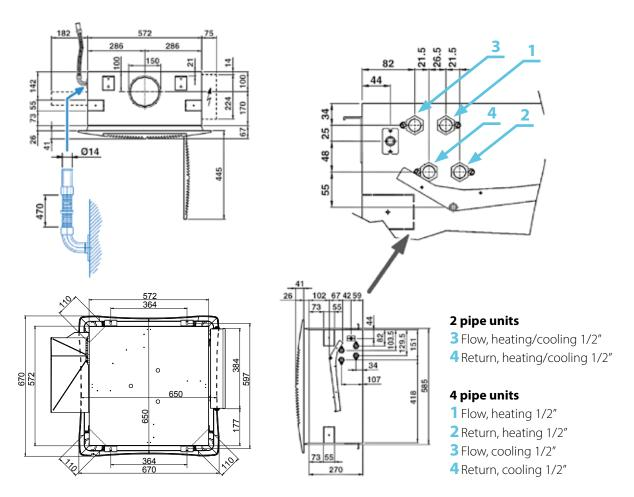
Condensate pump: float switch centrifugal pump with 650 mm of maximum head, built into the unit and wired to the control panel on the outside of the casing.

Valve set: two or three way valves for ON/OFF operation, with pipe mounting kit and thermostatic actuator.

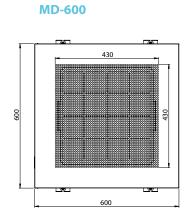
SkyStar SK | DIMENSIONS AND WEIGHT

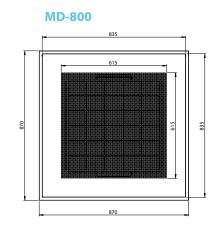
SK 02-04 / SK 12-14 / SK 22-24-26 / SK 32-34-36

(Version 600 x 600)



Metal diffuser





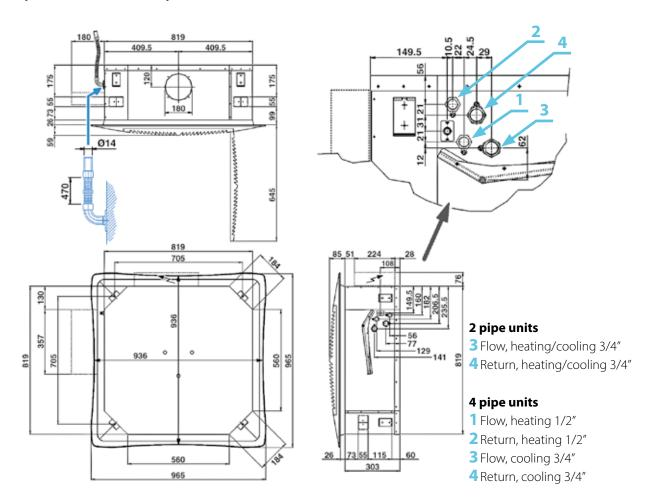
Model	Code
MD-600	9079420
MD-800	9079417

	Uı	nit	Diff	user								
Model	Weight packed unit			Weight Weight packed unit				Packed unit dimensions (mm)				
	kg	kg	kg	kg	Α	В	C	D				
SK 02 - 12	28	22										
SK 04 - 14			2 =	2.5	700	350	750	150				
SK 22 - 24 - 26	30	24	3,5	2,5	790			130				
SK 32 - 34 - 36												

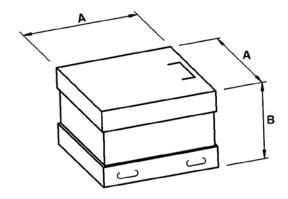


SK 42-44 / SK 52-54-56 / SK 62-64-66

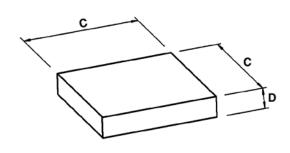
(Version 800 x 800)



Unit



Diffuser



	U	nit	Diff	user					
Model	Weight packed unit					Packed unit dimensions (mm)			
	kg	kg	kg	kg	Α	В	С	D	
SK 42	44	36							
SK 44			10		1050	400	1000	200	
SK 52 - 54 - 56	47	39	10	6		400		200	
SK 62 - 64 - 66									

SkyStar SK | CERTIFICATION



2 pipe units. The following standard rating conditions are used:

COOLING (summer mode)

Entering air temperature: $+27^{\circ}\text{C d.b.}$ +19°C w.b. **Entering air temperature:** +20°C

Water temperature: +7°C E.W.T. +12°C L.W.T. Water temperature: +45°C E.W.T. +40°C L.W.T.

HEATING (winter mode)

Model		SK 02			SK 12				SK 22		SK 32		
Speed		1	2	3	1	2	3	1	2	3	1	2	3
Air flow	m³/h	310	420	610	310	420	520	320	500	710	430	610	880
Cooling total emission(E)	kW	1,25	1,60	1,92	1,82	2,31	2,64	2,23	3,30	4,26	2,91	3,82	4,93
Cooling sensible emission (E)	kW	0,99	1,29	1,58	1,33	1,72	2,00	1,55	2,35	3,11	2,05	2,75	3,65
Heating (E)	kW	1,38	1,80	2,24	1,85	2,42	2,80	2,12	3,28	4,37	2,85	3,85	5,15
Heating - Water 70-60°C	kW	2,80	3,66	4,56	4,19	4,91	5,68	4,83	6,96	9,25	6,10	8,25	10,63
Dp Cooling (E)	kPa	4,5	7,0	10,0	4,9	7,6	9,7	6,4	13,0	20,9	7,5	12,4	19,7
Dp Heating (E)	kPa	4,4	7,2	10,7	4,3	6,9	9,0	2,8	6,1	10,2	6,2	10,6	17,8
Sound power Lw (E)	dB(A)	33	40	49	33	40	45	33	45	53	41	49	59
Sound pressure Lp (*)	dB(A)	24	31	40	24	31	36	24	36	44	32	40	50
[(F)	W	25	32	57	25	32	44	25	44	68	32	57	90
Fan (E)	A	0,11	0,15	0,27	0,11	0,15	0,20	0,11	0,20	0,32	0,15	0,27	0,45
Water content	ı	0,8	0,8	0,8	1,4	1,4	1,4	2,1	2,1	2,1	2,1	2,1	2,1
Dimensions	mm						575 x 5	75 x 275					

Model			SK 42			SK 52			SK 62	
Speed		1	2	3	1	2	3	1	2	3
Air flow	m³/h	630	820	1140	710	970	1500	710	1280	1820
Cooling total emission(E)	kW	4,18	4,86	6,08	5,27	6,72	9,39	5,27	8,36	10,93
Cooling sensible emission (E)	kW	3,00	3,53	4,51	3,42	4,42	6,36	3,67	6,00	8,08
Heating (E)	kW	4,27	5,03	6,50	4,92	6,40	9,23	5,12	8,55	11,72
Heating - Water 70-60°C	kW	8,61	10,16	13,14	10,25	13,43	19,76	10,25	17,26	23,68
Dp Cooling (E)	kPa	10,9	14,3	21,6	9,4	14,7	26,9	9,4	21,8	35,6
Dp Heating (E)	kPa	7,0	9,4	15,0	7,1	11,4	22,0	7,6	19,2	33,8
Sound power Lw (E)	dB(A)	33	40	48	34	40	53	34	48	58
Sound pressure Lp (*)	dB(A)	24	31	39	25	31	44	25	39	49
5(F)	W	33	48	77	42	63	120	42	95	170
Fan (E)	А	0,15	0,23	0,36	0,18	0,28	0,53	0,18	0,42	0,74
Water content	I	3,0	3,0	3,0	4,0	4,0	4,0	4,0	4,0	4,0
Dimensions	mm				82	0 x 820 x 3	303			

⁽E) = Eurovent certified performance.

^{(*) =} The sound pressure levels are 9 dB(A) lower than the sound power levels and apply to the reverberant field of a 100 m³ room and a reverberation time of 0.5 sec.





4 pipe units. The following standard rating conditions are used:

COOLING (summer mode)

HEATING (winter mode) **Entering air temperature:** $+27^{\circ}\text{C d.b.}$ +19℃ w.b. Entering air temperature: $+20^{\circ}$ C

Water temperature: +7°C E.W.T. +12°C L.W.T. Water temperature: +65°C E.W.T. +55°C L.W.T.

Model	Model SK 04					SK 14			SK 24			SK 26			SK 34			SK 36	
Speed		1	2	3	1	2	3	1	2	3	1	2	3	1	2	3	1	2	3
Air flow	m³/h	310	420	610	310	420	520	310	500	710	320	500	710	430	610	880	430	610	880
Cooling total emission (E)	kW	1,49	1,93	2,27	1,83	2,33	2,66	1,83	2,61	3,27	2,07	3,02	3,86	2,33	2,96	3,72	2,69	3,47	4,44
Cooling sensible emission (E)	kW	1,13	1,52	1,84	1,32	1,68	1,94	1,32	1,94	2,49	1,47	2,20	2,88	1,72	2,23	2,88	1,94	2,56	3,37
Dp Cooling (E)	kPa	6,0	10,0	13,5	4,6	6,9	8,8	4,6	8,8	13,4	4,0	7,0	10,5	7,2	11,2	17,0	6,0	9,0	14,0
Heating (E)	kW	1,72	2,23	2,66	2,13	2,66	3,04	2,13	3,04	3,86	1,73	2,71	2,91	2,61	3,33	4,19	2,14	2,66	3,29
Dp Heating (E)	kPa	5,2	8,3	11,4	4,6	6,8	8,7	4,6	8,7	13,3	2,6	4,6	6,7	6,4	9,9	15,0	3,9	5,7	8,4
Sound power Lw (E)	dB(A)	33	40	49	33	40	45	33	45	53	33	45	53	41	49	59	41	49	59
Sound pressure Lp (*)	dB(A)	24	31	40	24	31	36	24	36	44	24	36	44	32	40	50	32	40	50
Sec. (P)	W	25	32	57	25	32	44	25	44	68	25	44	68	32	57	90	32	57	90
Fan (E)	А	0,11	0,15	0,27	0,11	0,15	0,20	0,11	0,20	0,32	0,11	0,20	0,32	0,15	0,27	0,45	0,15	0,27	0,45
Cooling water content	I	1,0	1,0	1,0	1,4	1,4	1,4	1,4	1,4	1,4	1,7	1,7	1,7	1,4	1,4	1,4	1,7	1,7	1,7
Heating water content	I	0,6	0,6	0,6	0,7	0,7	0,7	0,7	0,7	0,7	0,5	0,5	0,5	0,7	0,7	0,7	0,5	0,5	0,5
Dimensions	mm									575 x 5	75 x 27	5							

Model	SK 44				SK 54			SK 56			SK 64			SK 66		
Speed		1	2	3	1	2	3	1	2	3	1	2	3	1	2	3
Air flow	m³/h	630	820	1140	710	970	1500	710	970	1500	710	1280	1820	710	1280	1820
Cooling total emission (E)	kW	4,11	4,98	6,26	4,48	5,60	7,59	4,95	6,27	8,65	4,48	6,84	8,72	4,95	7,75	10,03
Cooling sensible emission (E)	kW	2,93	3,60	4,61	3,21	4,09	5,71	3,49	4,49	6,37	3,21	5,09	6,67	3,49	5,64	7,51
Dp Cooling (E)	kPa	8,8	12,5	18,9	10,3	15,4	26,9	9,0	14,0	25,0	10,3	22,1	34,7	9,0	20,0	32,0
Heating (E)	kW	5,21	6,33	8,02	5,69	7,15	9,66	4,59	5,63	7,50	5,69	8,80	11,16	4,59	6,78	8,58
Dp Heating (E)	kPa	7,9	11,2	17,2	9,3	14,0	24,0	4,9	7,0	11,8	9,3	20,3	31,2	4,9	9,9	15,0
Sound power Lw (E)	dB(A)	33	40	48	34	40	53	34	40	53	34	48	58	34	48	58
Sound pressure Lp (*)	dB(A)	24	31	39	25	31	44	25	31	44	25	39	49	25	39	49
[n. (F)	W	33	48	77	42	63	120	42	63	120	42	95	170	42	95	170
Fan (E)	А	0,15	0,23	0,36	0,18	0,28	0,53	0,18	0,28	0,53	0,18	0,42	0,74	0,18	0,42	0,74
Cooling water content	1	3,0	3,0	3,0	3,0	3,0	3,0	3,6	3,6	3,6	3,0	3,0	3,0	3,6	3,6	3,6
Heating water content	I	1,4	1,4	1,4	1,4	1,4	1,4	1,1	1,1	1,1	1,4	1,4	1,4	1,1	1,1	1,1
Dimensions	mm		820 x 820 x 303													

⁽E) = Eurovent certified performance.

^{(*) =} The sound pressure levels are 9 dB(A) lower than the sound power levels and apply to the reverberant field of a 100 m³ room and a reverberation time of 0.5 sec.

SkyStar SK | OTHER AVAILABLE VERSIONS

SK-MB

All the SkyStar units can be supplied in MB version. This version allows a wide range of controls, including the infra-red remote control, which can manage one single unit or several units by using the Modbus RTU - RS 485 communication protocol.



SK-E

The Cassette 2 pipe models are available with electric heater that is controlled in place of the heating coil valve.

The electric heater is controlled in place of the hot water valve and not as integration to it.

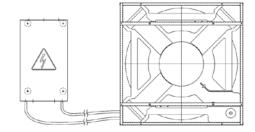
The electric heater is hermetically sealed and supplied inside the coil pipes and therefore can be only factory mounted.

The electric heaters of the units are for single phase 230V supply.

Model	Emission
SK 12-E	1500 W
SK 22-E / SK 32-E	2500 W
SK 42-E / SK 52-E / SK 62-E	3000 W

Unit with remote electric board

On request the Skystar cassettes are available with electric control panel reachable from below and with the electric board that can be placed in a remote position.



MCT

The MCT version has been designed for all environments where false ceilings are not featured or cannot be constructed.

The cover cabinet fits perfectly to the air intake and outlet diffuser, maintaining the appealing design that defines the SkyStar series.

The water fittings can be turned to point upwards. The **MCT** series includes 7 models, with an installation height of up to 5 m, thanks to the highly flexible adjustment of the air distribution louvers.

All the technical specifications described on the previous pages remain the same, while keeping in mind that the **MCT** series features one coil only (two pipe systems), there is no possibility of fresh air intake, there is no possibility of additional electric heater.

The **MCT** version features a special casing delivered in separate packaging; this must only be fitted after having installed the SkyStar unit and completed the water and electrical connections.





3 way ON-OFF valves with micrometric lockshield valve

Valve set, 3 ways, ON-OFF, with thermoelectric actuator. The set includes connection pipes and holders.



SK 02-04 / 12-14 / 22-24-26 / 32-34-36



SK 42-44 / 52-54-56 / 62-64-66



2 way ON-OFF valves with micrometric lockshield valve

Valve set, 2 ways, ON-OFF, with thermoelectric actuator. The set includes connection pipes and holders.



SK 02-04 / 12-14 / 22-24-26 / 32-34-36



SK 42-44 / 52-54-56 / 62-64-66



3 way ON-OFF valves with simplified kit

Valve set, 3 ways, ON-OFF, with thermoelectric actuator. The set includes connection pipes.



SK 02-04 / 12-14 / 22-24-26 / 32-34-36



SK 42-44 / 52-54-56 / 62-64-66



2 way ON-OFF valves with simplified kit

Valve set, 2 ways, ON-OFF, with thermoelectric actuator. The set includes connection pipes.



SK 02-04 / 12-14 / 22-24-26 / 32-34-36



SK 42-44 / 52-54-56 / 62-64-66



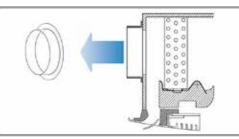
V20VSK Balancing valves independent from the system pressure (Oventrop)

(for main and additional coil)

V2DFSK Balancing valves independent from the system pressure (Danfoss)

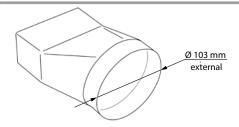
(for main and additional coil)

CDA Air distribution connection



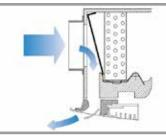
SkyStar SK | ACCESSORIES

CAP Fresh air connection



PRT Fresh air kit

This is used to introduce fresh air into the environment directly through the diffuser.



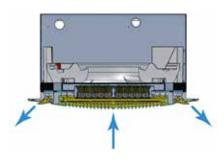
PM-SK Fitted condensate pump

with higher pressure head

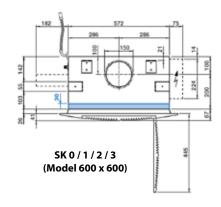
IAQ accessory

SK / SK-ECM Cassette can be equipped with the innovative plate type electrostatic filter, **Crystall**, combining air treatment and purifying in a single product.

The electrostatic filter is **patented and certified** according to Standard EN 16890.



Dimensions







Electronic wall controls

	SK version
WM-3V	3 speed control
WM-T	3 speed control with electronic thermostat and manual summer/winter switch
WM-TQR	3 speed control with electronic thermostat and centralized/manual summer/winter switch
WM-AU	Automatic speed control with electronic thermostat and summer/winter switch (to be used with UPM-AU or UP-AU only)
T-MB2	Wall control with LCD color display and WiFi (to be used with UPM-AU or UP-AU only)
WM-503-AC-EC	Automatic speed control with electronic thermostat to be mounted in the 503 box (to be used with UP-503-AC-EC only)
T2T	Electromechanical thermostat with summer/winter switch (only for 2 pipe units)
UPM-AU	UP-AU power unit for WM-AU and T-MB2 remote controls, fitted on the unit
UP-AU	UP-AU power unit for WM-AU and T-MB2 remote controls, not fitted on the unit
UP-503-AC-EC	UP-503-AC-EC power unit for WM-503-AC-EC remote control, not fitted on the unit

Electronic controls

	SK-MB version
T-MB2	Wall control with LCD color display and WiFi (to be used with SK-MB version only)
RCS-RT03	RT03 infra-red remote control with receiver supplied with separate packaging (to be used with SK-MB version only)
RT03	RT03 infra-red remote control supplied with separate packaging (to be used with SK-MB version only)
RCS	Receiver for RT03 infra-red remote control supplied with separate packaging (to be used with SK-MB version only)
RS	Receiver for RT03 infra-red remote control, MD-600 and MD-800 metal diffuser supplied with separate packaging (to be used with SK-MB version only)
PSM-DI	PSM-DI multifunction control panel (to be used with SK-MB version only)
T-DI	T-DI touch screen multifunction control panel (to be used with SK-MB version only)
SabWeb	Web gateway for Sabiana Cloud (to be used with SK-MB version only)

	Sabianet management system for a network of fan coils							
Sabianet	Sabianet (to be used with SK-MB version only)							
Router-S	Router for Sabianet (default) or for BMS systems not provided by Sabiana							
SIOS	Relay output board for Sabianet							

Controls for KNX systems

	KNX systems
WM-KNX	Wall control with electronic thermostat and summer/winter switch (to be used with UP-KNX and PL mounting plate only)
UP-KNX	UP-KNX power unit supplied with separate packaging
PL-503-B	Mounting plate for rectangular box
PL-QUA-B	Mounting plate for wall round or square box

SkyStar SK-ECM
Cassette Fan Coil Unit with EC Brushless Electronic Motor and Inverter Board



The SkyStar SK-ECM series, available in 5 models, uses an innovative brushless synchronous permanent magnet electronic motor controlled by an inverter board that is directly installed on the unit.

The air flow can be varied **continuously** with a 1-10 V signal from Sabiana controls or by independent controllers (programmable controllers with a 1-10 V output). The extreme efficiency, also at a low speed, makes it possible to greatly reduce the electric consumption (more than 75% less in comparison to a traditional motor) with absorption values, under normal operating conditions, that are no greater than 10 Watt in the entire range.





The brushless motor is characterised by a constant synchronous speed, independently of the applied load, that depends only on the motor power supply frequency, which is modulated by the inverter.

It consumes less because:

- The motor always works at its point of maximum efficiency.
- In the brushless motor, the rotor's permanent magnets generate the magnetising power autonomously.
- · The motor always operates at the synchronous speed, as a result there are no induced currents that reduce efficiency

The main advantages are

- · Large reduction in energy consumption, thanks to an optimal response to the thermal load of the environment during every moment of the day.
- Operating silence at all rotation speeds.
- · Ability to operate at any rotation speed.

All the SkyStar SK-ECM units can be supplied in MB version. This version allows a wide range of controls, including the infra-red remote control, which can manage one single unit or several units by using the Modbus RTU - RS 485 communication protocol.



SkyStar SK-ECM | TECHNICAL CHARACTERISTICS

Air diffusers

Intake grid, frame and adjustable air distribution louvers on each side, made from ABS.

HTA version

white ABS, RAL 9003




HTB version

intake grid, frame and louvers in a colour of choice



HTC version

intake grid and louvers in a colour of choice, plus white ABS frame RAL 9003



HTD version

louvers in a colour of choice, while the grid and frame are made from ABS, RAL 9003



MD-600 / MD-800 version

metal diffuser painted in RAL 9003 white colour to perfectly fit into the false ceiling standard modules without overlapping parts



TECHNICAL CHARACTERISTICS



Casing: made from galvanized steel with internal thermal insulation with polyolefin (PO) foam (B-s2-d0 EN 13501-1) and external anti-condensate lining.

Control equipment:

SK-ECM version: it consists of the pump control circuit board and the inverter circuit board. **SK-ECM-MB** version: it consists of the MB board (that integrates pump control) and the inverter board.

Fan assembly: the fan assembly, which is mounted on anti-vibrating supports, is extremely silent.

The radial fan has been designed to optimise performance, using wing profile blades with a shape that reduces turbulence, increasing efficiency and reducing noise.

The fans are connected to a three phase permanent magnet brushless electronic motor that is controlled with reconstructed current according to a **BLAC** sinusoidal wave.

The inverter board that controls the motor operation is powered by 230 Volt, single-phase and, with a **switching system**, it generates a three-phase frequency modulated, wave form power supply.

The electric power supply required for the machine is therefore single-phase with voltage of **230 - 240 V** and frequency of **50 - 60 Hz**.

Coil: made of copper tubes with bonded aluminium fins for maximum transfer contact. The coils have 2 or 3 rows for 2 pipe models and 2+1 rows for 4 pipe models (the heating row is on the inside part of the coil).

For 4 pipe systems two versions are available

- **SK 14, SK 44** supply an higher heating emission
- **SK 26, SK 36, SK 56** supply an higher cooling emission.

The coil is not suitable for use in corrosive atmosphere or in environments where aluminium may be subject to corrosion

Condensate collection tray: ihigh density ABS polystyrene foam condensate tray, shaped in order to optimize the air diffusion, fire retardant rating B1 to DIN 4102.

Air filter: synthetic washable filter, easily removable.

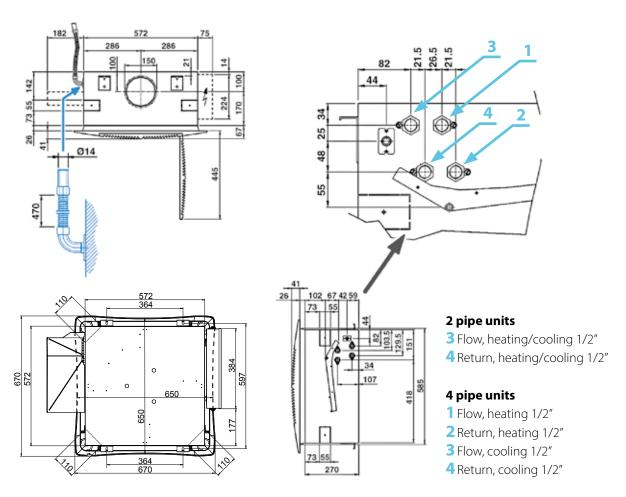
Condensate pump: float switch centrifugal pump with 650 mm of maximum head, built into the unit and wired to the control panel on the outside of the casing

Valve set: two or three way valves for ON/OFF operation, with pipe mounting kit and thermostatic actuator.

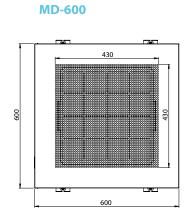
SkyStar SK-ECM | DIMENSIONS AND WEIGHT

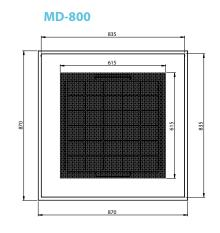
SK 12-14 / SK 22-26 / SK 32-36

(Version 600 x 600)



Metal diffuser



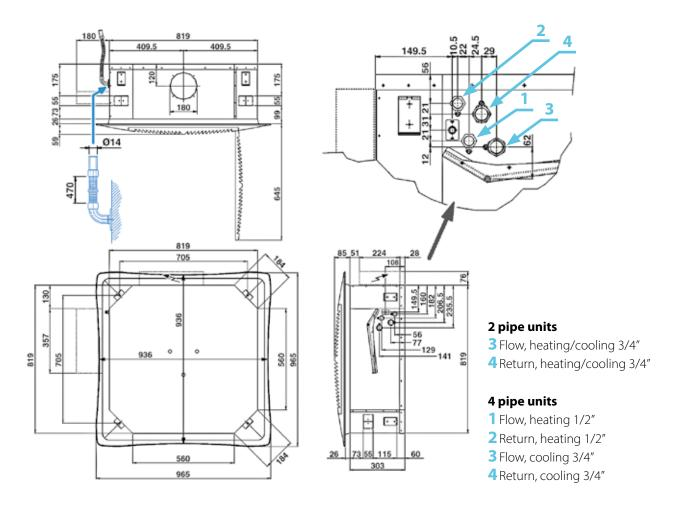


Model	Code
MD-600	9079420
MD-800	9079417

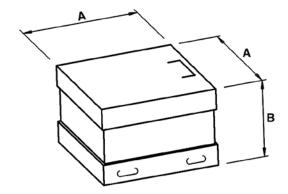
	Uı	Diff								
Model	Weight packed unit	Weight unpacked unit	Weight packed unit	Weight unpacked unit	Packed unit dimensions (mm)					
	kg	kg	kg	kg	Α	В	C	D		
SK 12	28	22								
SK 14					2 =	2.5	790	250	750	150
SK 22 - 26	30	24	3,5	2,5	790	350	750	150		
SK 32 - 36										

SK 42-44 / SK 52-56

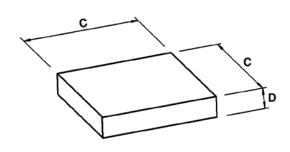
(Version 800 x 800)



Unit



Diffuser



	Uı	nit	Diff	user				
Model	Weight Weight packed unit unpacked unit		Weight packed unit	Weight unpacked unit	Packed unit dimension (mm)			ions
	kg	kg	kg	kg	Α	В	С	D
SK 42	44	36						
SK 44	47	20	10	6	1050	400	1000	200
SK 52 - 56		39						

SkyStar SK-ECM | CERTIFICATION



2 pipe units. The following standard rating conditions are used:

COOLING (summer mode)

Entering air temperature: $+27^{\circ}\text{C} \text{ d.b.}$ $+19^{\circ}\text{C} \text{ w.b.}$ Entering air temperature: $+20^{\circ}\text{C}$

Water temperature: $+7^{\circ}\text{C E.W.T.}$ $+12^{\circ}\text{C L.W.T.}$ Water temperature: $+45^{\circ}\text{C E.W.T.}$ $+40^{\circ}\text{C L.W.T.}$

HEATING (winter mode)

Model		Sł	(–ECM	12	SI	(–ECM	22	SI	(–ECM	32	SI	(–ECM	42	SI	K-ECM	52
Inverter Power (V)		1	5	10	1	5	10	1	5	10	1	5	10	1	5	10
Speed		MIN	MED	MAX	MIN	MED	мах	MIN	MED	MAX	MIN	MED	мах	MIN	MED	MAX
Air flow	m³/h	310	380	535	310	445	710	360	610	880	630	870	1165	710	1130	1770
Cooling total emission (E)	kW	1,84	2,16	2,73	2,24	3,04	4,30	2,55	3,85	4,96	4,20	5,13	6,30	5,28	7,69	10,69
Cooling sensible emission (E)	kW	1,35	1,60	2,07	1,57	2,16	3,15	1,80	2,79	3,68	3,02	3,75	4,69	3,68	5,50	7,83
Heating (E)	kW	1,85	2,22	2,87	2,12	2,98	4,36	2,46	3,85	5,15	4,27	5,30	6,70	4,90	7,34	10,56
Heating - Water 70-60 °C	kW	3,75	4,51	5,82	4,28	6,01	8,81	4,96	7,79	10,42	8,61	10,72	13,54	9,87	14,82	21,37
Dp Cooling (E)	kPa	4,9	6,6	10,1	4,6	11,0	15,1	5,9	12,4	19,7	10,9	15,6	22,7	9,4	18,5	33,0
Dp Heating (E)	kPa	4,3	5,9	9,4	3,6	6,6	13,2	4,7	10,6	17,8	9,6	14,2	21,6	7,0	14,6	28,1
Fan (E)	W	5	8	16	5	11	31	7	21	62	10	17	33	10	32	108
Sound power Lw (E)	dB(A)	33	39	47	33	43	54	37	50	60	33	39	48	34	47	57
Sound pressure Lp (*)	dB(A)	24	30	38	24	34	45	28	41	51	24	30	39	25	38	48
Water content	1	1,4	1,4	1,4	2,1	2,1	2,1	2,1	2,1	2,1	3,0	3,0	3,0	4,0	4,0	4,0
Dimensions	mm		575 x 575 x 275								820 x 8	20 x 303				

4 pipe units. The following standard rating conditions are used:

COOLING (summer mode)

Entering air temperature: +27°C d.b. Water temperature: +7°C E.W.T.

+19°C w.b. +12°C L.W.T. **HEATING** (winter mode)

Entering air temperature: $+20^{\circ}C$

Water temperature: +65°C E.W.T. +55°C L.W.T.

Model		Sł	(–ECM	14	SI	(–ECM	26	SI	(–ECM	36	SI	(–ECM	44	SI	K-ECM	56
Inverter Power (V)		1	5	10	1	5	10	1	5	10	1	5	10	1	5	10
Speed		MIN	MED	MAX	MIN	MED	MAX	MIN	MED	MAX	MIN	MED	MAX	MIN	MED	MAX
Air flow	m³/h	310	380	535	310	445	710	360	610	880	630	870	1165	710	1130	1770
Cooling total emission (E)	kW	1,85	2,17	2,75	2,09	2,81	3,90	2,37	3,51	4,47	4,29	5,29	6,48	4,97	7,14	9,76
Cooling sensible emission (E)	kW	1,20	1,42	1,84	1,49	2,03	2,92	1,70	2,60	3,40	3,07	3,82	4,80	3,51	5,17	7,29
Heating (E)	kW	2,13	2,51	3,18	1,73	2,20	2,91	1,92	2,66	3,29	5,41	6,65	8,24	4,58	6,27	8,33
Dp Cooling (E)	kPa	4,6	6,2	9,5	3,3	5,6	10,3	4,1	8,4	13,1	9,4	13,6	19,8	8,8	17,0	30,1
Dp Heating (E)	kPa	4,6	6,1	9,4	2,6	4,1	6,7	3,2	5,7	8,4	8,5	12,3	18,1	4,9	8,6	14,3
Fan (E)	W	5	8	16	5	11	31	7	21	62	10	17	33	10	32	108
Sound power Lw (E)	dB(A)	33	39	47	33	43	54	37	50	60	33	39	48	34	47	57
Sound pressure Lp (*)	dB(A)	24	30	38	24	34	45	28	41	51	24	30	39	25	38	48
Cooling water content	I	1,4	1,4	1,4	1,7	1,7	1,7	1,7	1,7	1,7	3,0	3,0	3,0	3,6	3,6	3,6
Heating water content	I	0,7	0,7	0,7	0,5	0,5	0,5	0,5	0,5	0,5	1,4	1,4	1,4	1,1	1,1	1,1
Dimensions	mm		575 x 575 x 275								820 x 8	20 x 303				

⁽E) = Eurovent certified performance.

^{(*) =} The sound pressure levels are 9 dB(A) lower than the sound power levels and apply to the reverberant field of a 100 m³ room and a reverberation time of 0.5 sec.



SK-ECM-MB

All the SkyStar ECM units can be supplied in MB version.

This version allows a wide range of controls, including the infra-red remote control, which can manage one single unit or several units by using the Modbus RTU - RS 485 communication protocol.



SK-ECM-E

The Cassette 2 pipe models are available with electric heater that is controlled in place of the heating coil valve.

The electric heater is controlled in place of the hot water valve and not as integration to it. The electric heater is hermetically sealed and supplied inside the coil pipes and therefore can be only factory mounted.

The electric heater of the units are for single phase 230V supply.

ECM Model	Emission
SK 12-E	1500 W
SK 22-E / SK 32-E	2500 W
SK 42-E / SK 52-E	3000 W

MCT

The **MCT** version has been designed for all environments where false ceilings are not featured or cannot be constructed.

The cover cabinet fits perfectly to the air intake and outlet diffuser, maintaining the appealing design that defines the SkyStar series.

The water fittings can be turned to point

The **MCT** series includes 7 models, with an installation height of up to 5 m, thanks to the highly flexible adjustment of the air distribution louvers.

All the technical specifications described on the previous pages remain the same, while keeping in mind that the **MCT** series features one coil only (two pipe systems), there is no possibility of fresh air intake, there is no possibility of additional electric heater.

The **MCT** version features a special casing delivered in separate packaging; this must only be fitted after having installed the SkyStar unit and completed the water and electrical connections.

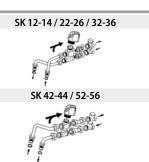


SkyStar SK-ECM | ACCESSORIES

3 way ON-OFF valves with micrometric lockshield valve

Valve set, 3 ways, ON-OFF, with thermoelectric actuator. The set includes connection pipes and holders.

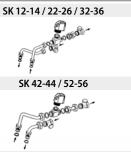




2 way ON-OFF valves with micrometric lockshield valve

Valve set, 2 ways, ON-OFF, with thermoelectric actuator. The set includes connection pipes and holders.

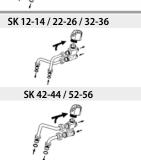




3 way ON-OFF valves with simplified kit

Valve set, 3 ways, ON-OFF, with thermoelectric actuator. The set includes connection pipes.





2 way ON-OFF valves with simplified kit

Valve set, 2 ways, ON-OFF, with thermoelectric actuator. The set includes connection pipes.





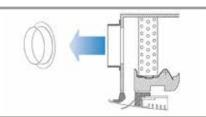
V20VSK Balancing valves independent from the system pressure (Oventrop)

(for main and additional coil)

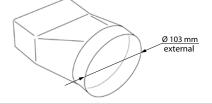
V2DFSK Balancing valves independent from the system pressure (Danfoss)

(for main and additional coil)





CAP Fresh air connection





PRT Fresh air kit

This is used to introduce fresh air into the environment directly through the diffuser.



PM-SK Fitted condensate pump

with higher pressure head

IAQ accessory

refer to "IAQ accessory" at "SkyStar SK accessories" section pages

Electronic wall controls

	SK-ECM version
WM-AU	Automatic speed control with electronic thermostat and summer/winter switch (to be used with UPM-AU or UP-AU only)
T-MB2	Wall control with LCD color display and WiFi (to be used with UPM-AU or UP-AU only)
WM-503-AC-EC	Automatic speed control with electronic thermostat to be mounted in the 503 box (to be used with UP-503-AC-EC only)
WM-S-ECM	Continuous fan speed control with electronic thermostat, summer/winter switch and liquid crystal display
UPM-AU	UP-AU power unit for WM-AU and T-MB2 remote controls, fitted on the unit
UP-AU	UP-AU power unit for WM-AU and T-MB2 remote controls, not fitted on the unit
UP-503-AC-EC	UP-503-AC-EC power unit for WM-503-AC-EC remote control, not fitted on the unit

Electronic controls

	SK-ECM-MB version
T-MB2	Wall control with LCD color display and WiFi (to be used with SK-ECM-MB version only)
RCS-RT03	RT03 infra-red remote control with receiver supplied with separate packaging (to be used with SK-ECM-MB version only)
RT03	RT03 infra-red remote control supplied with separate packaging (to be used with SK-ECM-MB version only)
RCS	Receiver for RT03 infra-red remote control supplied with separate packaging (to be used with SK-ECM-MB version only)
RS	Receiver for RT03 infra-red remote control, MD-600 and MD-800 metal diffuser supplied with separate packaging (to be used with SK-ECM-MB version only)
PSM-DI	PSM-DI multifunction control panel (to be used with SK-ECM-MB version only)
T-DI	T-DI touch screen multifunction control panel (to be used with SK-MB version only)
SabWeb	Web gateway for Sabiana Cloud (to be used with SK-MB version only)

	Sabianet management system for a network of fan coils					
Sabianet	Sabianet (to be used with SK-ECM-MB version only)					
Router-S	Router for Sabianet (default) or for BMS systems not provided by Sabiana					
SIOS	Relay output board for Sabianet					

Controls for KNX systems

	KNX systems
WM-KNX	Wall control with electronic thermostat and summer/winter switch (to be used with UP-KNX and PL mounting plate only)
UP-KNX	UP-KNX power unit supplied with separate packaging
PL-503-B	Mounting plate for rectangular box
PL-QUA-B	Mounting plate for wall round or square box

NOTE: for more information about Controls and for full list of main Accessories, please see the dedicated pages.



A company of Arbonia Group **ARBONIA**

Follow us on









Sabiana app





SABIANA SpA

Società a socio unico Via Piave 53 - 20011 Corbetta (MI) Italia T. +39 02 97203 1 r.a. • F. +39 02 9777282 info@sabiana.it

www.sabiana.it